APPLICATION PACKET



AND CORRECTIONAL OFFICER BASIC RECRUIT ACADEMY





CRIMINAL JUSTICE INSTITUTE BASIC RECRUIT ACADEMY

Table of Contents

- I) Welcome
- II) Minimum Eligibility Requirements
- III) Policy and Procedure Manual
 - a. Criminal Justice Recruit Academy Criteria
 - b. Acknowledgement of Understanding
- IV) Criminal Justice Academy Classes
- V) Payment Schedule
- VI) Basic Abilities Test (CJBAT)
- VII) Physical Ability Test (PAT)
- VIII) Medical Clearance Form (PAT)
- IX) Physical Ability Test Dates
- X) Personal History Questionnaire (PHQ)
- XI) Form CJSTC 58 Background Investigation Waiver
- XII) Form CJSTC 75 Physician's Assessment
- XIII) HIPPA Form



Indian River State College Criminal Justice Institute - Basic Recruit Academy

Welcome Students:

The Selection Center is an affiliate of the Criminal Justice Institute at Indian River State College whose responsibility is to process applicants through various means of testing to determine if the applicant possesses the highest standards and ethics including; honesty, accountability, and integrity, to become a first responder in the State of Florida. Students applying to the Law Enforcement or Corrections Academy must first be processed through the Selection Center.



~You forfeit your chance for life at its fullest when you withhold your best effort in learning. When you give only the minimum to learning, you receive only the minimum in return. Even with your parent's best example and your teachers' best efforts, in the end it is **your** work that determines how much and how well you learn. When you work to your full capacity, you can hope to attain the knowledge and skills that will enable you to create your future and control your destiny. If you do not, you will have your future thrust upon you by others. Take hold of your life, apply your gifts and talents, and work with dedication and self-discipline. Have high expectations for yourself and convert every challenge into opportunity.



Minimum Eligibility Requirements



- Be at least 19 years of age by the time of academy completion for Law Enforcement Academy and at least 18 years of age for Corrections Academy.
- Must be a citizen of the United States.
- Must have graduated from an accredited High School recognized by the FDOE or have obtained a state-issued GED certificate or equivalent, as determined acceptable by the Florida Criminal Justice Standards and Training Commission.
- Possess a valid driver's license. The applicant must have a valid Florida
 Driver License at the time of the Academy entry.
- Be of good moral character, as defined in the Selection Center Policy Manual.
- Not have been convicted of ANY felony, or of a misdemeanor involving perjury or false statements as the terms are defined by law, regardless of whether or not adjudication has been withheld.
- Not have been dishonorably discharged from the Armed Forces of the United States.
- Not have falsified their application or personal history forms.
- Not have used marijuana (including medical marijuana) for one year prior to application. Usage prior to that period must have been either experimental, occasional or casual in nature (used no more than 25 times prior to the one-year period.
- Not have ever used, transported, grown, manufactured or sold any illegal substance other than the marijuana exception as previously noted.
- Not have had a suspended driver's license for one year prior to application. (Except for DMV or financial errors.)
- Other eligibility requirements are defined in greater depth in the Selection Center Policy Manual.

INDIAN RIVER STATE COLLEGE

Criminal Justice Institute

Region XI Selection Center

Policy and Procedure Manual



Louis J. Caprino, Jr., MA, CPP - Dean of Public Service Education Lisa Deleon – Director, Criminal Justice Institute

STATE COLLEGE

Criminal Justice Recruit Academy Criteria

I. Purpose

The purpose of this Policy and Procedure Manual is to establish the criteria under which an applicant's suitability for Basic Recruit Training will be decided.

II. Scope

The Policy and Procedure Manual applies to all applicants of the Indian River State College (IRSC) Criminal Justice Institute's Selection Center who apply for Basic Law Enforcement or Corrections Academy training at the Criminal Justice Institute.

III. Discussion

It is the intent of the IRSC Criminal Justice Institute's Selection Center to seek out those applicants who possess the best qualities available for candidates seeking future employment in the law enforcement and corrections occupations. For this reason, criteria has been established which must be met by an applicant prior to entering criminal justice training. The Selection Center is an affiliate of the IRSC Criminal Justice Institute. The sole purpose of the Selection Center is to test applicants through various means to determine if the applicants are trainable and possess those traits that might make them hirable after academy training. Neither the Selection Center, nor the Criminal Justice Institute of IRSC, does any hiring. The hiring of individuals who have entered into or graduated from the Criminal Justice Institute is the responsibility of the criminal justice agencies that may become interested in an applicant. The Criminal Justice Institute makes no promise of employment, but as a result of the training provided, it is hoped it will make an applicant desirable for future employment.

The Selection Center and Criminal Justice Institute follow guidelines established by the Florida Department of Law Enforcement (FDLE), the Criminal Justice Standards and Training Commission (CJSTC), the Region XI Training Council, and applicable Florida State Statutes (FSS) and Florida Administrative Codes (FAC) pertaining to officer employment guidelines. Each Selection Center applicant will undergo a background investigation, as required by FDLE and FSS.

It will be the responsibility of the Selection Center Coordinator to verify the following for completeness, suitability, and/or make appointments for the same:

- 1. Basic Ability Test
- 2. Physical Ability Test
- 3. Personal History Questionnaire
- 4. Birth Certificate, naturalization papers, or United States passport
- 5. Social Security Card

- 6. FDOE Accredited High School Diploma or GED Equivalency with Transcripts
- 7. Driver's license
- 8. Driving report from each state where licensed
- 9. Fingerprint check on state and national level
- 10. Present employment checks
- 11. Interviews with at least three (3) neighbors either by mail, phone, or in person.
- 12. CVSA evaluation report
- 13. Integrity Testing
- 14. FDLE medical report
- 15. Drug test
- 16. Military form DD214 (if applicable)
- 17. Autobiography of 750 words or more handed in with application

IV. Criteria for Basic Academy Entrance

A. Age requirement

Law Enforcement applicants will be permitted to submit their application prior to the applicant's 19th birthday for Academy training if that applicant will turn 19 during the Academy applied for. Corrections Recruits will be permitted to submit their application on or after their 18th birthday.

B. Citizenship

The applicant must be a citizen of the United States. Verification may be accomplished by a copy of a birth certificate, naturalization papers, or passport (non-expired).

C. Education

An FDOE accredited high school diploma or an equivalency diploma or certificate (GED) with transcripts recognized by the CJSTC is required prior to being considered for admission into the basic recruit academy.

D. Criminal conduct

An applicant shall be disqualified if the applicant has been convicted of ANY felony, or of a misdemeanor involving perjury, a false statement, or domestic violence. An applicant, likewise, shall be disqualified if the applicant has committed a misdemeanor which involves "moral turpitude." Legally, moral turpitude has been defined as "conduct contrary to justice, honesty, modesty, or good morals."

E. Gang affiliation-

Applicants shall not:

- **1.** have been, or currently be, members of any formal or informal criminal gang, as defined by FSS 874.03;
- 2. associate with known gang members.
- **3.** Affiliation or membership in or with any formal or informal gang, as defined by FSS 874.03) shall be cause for rejection of application.

F. Felon affiliation-

Applicants shall have no immediate and/or ongoing affiliation or contact with convicted felons. This may be cause for rejection of application.

G. Medical requirements

An applicant will be disqualified if the applicant is unable to meet the requirements as stated in FSS 943.13(6) "Have passed a physical examination by a licensed physician, physician assistant, or certified advanced registered nurse practitioner, based on specifications established by the commission."

H. Military service record

An applicant will be disqualified if the applicant has been released or discharged under dishonorable conditions from any of the Armed Forces of the United States.

I. Tattoos

Tattoos include any tattoo, scar, branding, mark or other permanent body art or modification deliberately placed on the body for purposes of decoration, ornamentation or adornment. Any of the following may be cause for an applicant's denial into any BRT program:

- 1. Tattoo(s) on the hands, neck (visible when wearing a collared shirt), face or head; and/or
- 2. Tattoo(s) commonly associated with gangs, organizations or groups which advocate hate, intolerance or discrimination; and/or
- 3. Tattoo(s) which depict, describe or otherwise refer to sexual conduct, acts, organs or preferences; and/or
- 4. Tattoo(s) which depict, describe, or refer to intolerance of, or discrimination against any race, religion, gender or national origin.

J. Drug abuse

Applicants will be disqualified if they test positive on the drug screen test for any drug not prescribed under a doctor's order.

Illegal drug use

An applicant may also be disqualified from the admissions process if:

- 1. during the prior one (1) years, the applicant has:
 - a) used marijuana (including medical marijuana). Usage prior to that period must have been either experimental, occasional or casual in nature and/or
- 2. during the prior three (3) years, the applicant has:
 - a) abused any prescription drug prescribed to the applicant.
 - b) used any prescription drug not prescribed to the applicant.
 - c) illegally: used, possessed with or without the intent to sell, or has illegally: sold, manufactured, or delivered any Schedule I, II, III, IV or V drug as listed in FSS 893.01, or any non-prescribed steroids, or other controlled legal or illegal substances, and/or
 - d) grown, cultivated, distributed or delivered marijuana

The Director may exercise limited discretion in enforcing Section J.2b, but only under highly restricted circumstances. Examples may include a one-time experimental use of a Schedule I-V drug, or if a parent or guardian administered a one-time use of a prescription drug not prescribed to the applicant.

False information

The applicant will be disqualified if they knowingly presented false, inaccurate or untruthful oral or written information, or omitted essential information for consideration during the applicant's entrance processes into the Academy.

K. Written and physical selection profile

An applicant will be disqualified if the applicant is unable to show competence in the writing and physical assessment profiles as administered by the IRSC Selection Center or <u>any</u> other Selection Center.

The applicant will be required to take and successfully pass the Basic Ability Test. Per FDLE, the results of this test will be valid for four years from the date of the test. The applicant will be required to take a Physical Agility Test (PAT), as outlined by the Selection Center, and must complete the PAT in six (6) minutes four (4) seconds or less. The PAT test will be valid for six months from the date of the test.

L. Work history record

An applicant's employment history may also be considered for application purposes; for example, if the applicant's employment history indicates an inability to maintain consistent work, or if an undue number of separations exist, the applicant may be at risk of disqualification due to future employment potential.

An applicant may also be disqualified if, during the prior three (3) years, the applicant has been terminated, otherwise discharged, or resigned to avoid discharge for:

- neglect of duties or violation of work procedures; or
- violation of rules or standards regarding: job safety, conduct towards the public or coworkers, or punctuality and dependability; or
- A an inability to meet established performance standards.

M. Moral character

The applicant will be disqualified if satisfactory evidence exists to show that an applicant's moral character, as it relates to sobriety, honesty, loyalty, trustworthiness, reliability, discretion, and associations, is beyond the bounds of acceptable moral standards.

N. Driver's license:

The applicant may also be disqualified if they have not possessed a valid operator's license for one (1) year prior to the date of their application. The applicant must possess a valid Florida operator's license or chauffeur license by the date of their entrance to the Academy.

O. Traffic convictions

Applicants with traffic convictions may be rejected, based on type and number of convictions reported in the driver's license history report.

- 1. Court rulings of "adjudication withheld" for certain traffic offenses (e.g.: moving violations, careless or reckless driving, DUI, etc.) will be considered the same as a conviction or plea of guilty.
- 2. Applicants with ANY felony traffic conviction will be disqualified immediately.
- 3. Applicants may be disqualified if, within the past three (3) years, the applicant has:
 - a) Multiple convictions singly or in combination which demonstrates a pattern of recklessness or driving negligence;
 - b) A suspension or revocation of their driver's license, unless the suspension/ revocation was due to an administrative or financial error;
 - c) Driven a motor vehicle while their driver's license was suspended or revoked with knowledge;
 - d) Been convicted of, pled guilty to, pled no contest/nolo contendere to: reckless driving, DUI, attempting to elude the police, or any other misdemeanor driving offense.

P. Resolution of disqualifying background information

The applicant will be disqualified if they fail to successfully resolve potentially disqualifying information that has surfaced as a result of the background investigation.

Q. CVSA

As a condition for entry into the Academy, all applicants shall be administered a CVSA examination by a qualified examiner skilled in the evaluation of data resulting from the exam. The results will be valid for six months. Results of the examination will not stand alone as a single detriment for selection, except in cases where admissions by the applicant clearly fall beyond the standards established by the Selection Center. If an applicant fails the exam, they can request a follow-up polygraph at their own additional expense; the polygraphist will be assigned by Selection Center personnel.

R. Integrity examination

All applicants will receive a Integrity test. The evaluations are designed to screen the applicants for emotional stability, maturity, suitability for a career in law enforcement or corrections, AND the ability to function under stressful conditions. Results of the exam will be valid for six months.

A low suitability rating on the Integrity exam CANNOT BE APPEALED.

V. Records

Each applicant will have a separate file which will contain all of the background information gathered, to include the CVSA and Integrity exams.

The applicant files will be kept in a safe place under the control of the Selection Center Coordinator and/or the Training Center Director or designee, such as the Academy Coordinators.

Each applicant will sign a waiver to allow criminal justice agencies the opportunity to review the applicant's file for employment consideration.

Once an applicant has finished basic recruit training, the applicant's Selection Center file will be moved to the Records Room.

VI. Appeals Committee

If the Training Center Director determines, in their absolute discretion based upon the Selection Center testing and investigation, that an applicant is not suited for entrance into a criminal justice career, the applicant will no longer be considered for Academy entrance and shall be notified in writing thereof and a summary of the reasons for the finding (the "Discontinuance Notice").

If an applicant disagrees with the Selection Center and Training Center Director's findings, EXCEPT for a failure on the psychological evaluation/Integrity Inventory, the applicant may file one written appeal to the Selection Center Appeals Committee within ten (10) business of the date of the applicant's Discontinuance Notice by submitting the attached form to the Selection Center Coordinator, Selection Center, Criminal Justice Institute of Indian River State College. This is not an appeal by right and the decision of the Selection Center Appeals Committee is final and non-appealable.

Selection Center Appeals are heard quarterly by the Selection Center Appeals Committee, a panel of local law enforcement leadership, who determine if the findings should be upheld or overturned based upon the file review, Appeal Board Interview with the applicant, and discussion. The Selection Center Appeals Committee ruling is final.



INDIAN RIVER STATE COLLEGE Criminal Justice Institute

ACKNOWLEDGEMENT OF UNDERSTANDING

I,and Procedure Manual.	(print name) have received the Selection Center Policy
Print Name	
Signature	
Witness Signature	
Date	



CRIMINAL JUSTICE INSTITUTE

BASIC RECRUIT ACADEMY LAW ENFORCEMENT ACADEMY

	Orientation			Estimated
CLASS #	Date	Start Date	Location	Graduatution
175	9/25/2023	10/23/2023	TCPSTC	6/10/2024
176	12/4/2023	1/8/2024	TCPSTC	7/29/2024
177	2/26/2024	3/25/2024	TCPSTC	10/8/2024
178*	4/29/2024	5/28/2024	TCPSTC	12/13/2024
179	7/22/2024	8/19/2024	TCPSTC	4/1/2025
180	9/23/2024	10/21/2024	TCPSTC	Aug. 2025
181	12/9/2024	1/6/2025	TCPSTC	Sept. 2025
182	2/17/2025	3/24/2025	TCPSTC	Nov. 2025
183	7/21/2025	8/18/2025	TCPSTC	Apr. 2026

[~] All dates and times are subject to change; Orientation is 9 AM -12:30pm

CORRECTIONS ACADEMY

	Orientation			Estimated
CLASS #	Date	Start Date	Location	Graduatution
175	6/1/2023	6/29/2023	TCPSTC	10/6/2023
176	5/20/2024	6/24/2024	TCPSTC	9/27/2024
177	5/23/2025	6/23/2025	TCPSTC	Sept. 2025

[~]Orientation is 9 AM - 12:30 PM; All dates and times are subject to change

CROSS-OVER TRAINING ACADEMY CO - LE

	Orientation			Estimated
CLASS#	Date	Start Date	Location	Graduatution
**24-01	10/14/2024	11/6/2024	Okeechobee Campus	8/12/2024
* 25-01	10/6/2025	11/3/2025	Okeechobee Campus	Aug. 2025

[~]Orientation is 9 - 12:30PM; Date is subject to change

CROSS-OVER TRAINING ACADEMY LE - CO

See Correction Academy for Dates

[~]Full-time academies are approximately 6 months and 848 clock hours

[~]Part-time academies are approximately 11 months and 848 clock hours

^{*}Port St. Lucie Police Department Academy

[~]Full-Time academies are approximately 3 1/2 months and 444 clock hours

^{*}Day 1 Night 1 Rotation

[~] Full-time acadamies is approx 8 months and 585 hours

^{**}Day 2 Night 2 Rotation

[~]XO Academies will be held at both Dixon Hendry and TCPSC

[~] ALL CLASSES ARE SUBJECT TO CHANGE BASED ON SPACE AND INSTRUCTOR AVAILIABLILTY~



CRIMINAL JUSTICE INSTITUTE Tuition and Fees

Applicants are responsible for paying all fees related to the application process. Financial Aid, Student Loans, G.I. Bill, and Pre-paid College Programs pay <u>tuition costs only</u>.

Financial Aid is available through Indian River State College. Please contact Jodi Lee at 772-462-7445 to inquire. For Veterans Affairs, please contact 772-336-6370.

The following represents costs that are associated with the application process and the basic recruit training program:

Application and Academy Program Fees

<u>Application</u>	<u>Amount</u>
CJ Basic Ability Test (BAT) - Paid through Pearson Vue Physical Ability Test (PAT) - Paid through GoSignMeUp Selection Center Testing Fees*- Paid through GoSignMeUp	\$39.00 \$40.00 \$600.00
*(Phase I Fee - \$135.00 : Includes criminal background check, fingerprint scan, background investigation, administrative fees) *(Phase II Fee - \$465.00 : Includes CVSA evaluation and Integrity Test)	
Drug Test - Paid Directly to Lab	\$30.00
Academy Program Fees Law Enforcement Academy Tuition - Florida Resident Law Enforcement Academy Tuition - Non-Florida Resident Corrections Academy Tuition - Florida Resident Corrections Academy Tuition - Non-Florida Resident Cross-Over Training (Corrections to Law Enforcement) - FL Resident Cross-Over Training (Law Enforcement to Corrections) - FL Resident	\$4,167.30 \$10,608.30 \$2,646,54 \$6,429.46 \$1,945.78 \$1,564.86
CJ Online Educational Resource Fee (Paid by all Academies) Tactical Boots - To be discussed at Orientation 6 " Flashlight - To be discussed at Orientation CPR Rescue Mask - To be discussed at Orientation Gun Belt - To be discussed at Orientation	\$100.71 TBD TBD TBD TBD

^{**}Please note that all students MUST have active health insurance coverage to participate in



The FDLE BASIC ABILITIES TEST (BAT) EXAM

Overview

The Florida Department of Law Enforcement (FDLE) defined "minimum competencies," or basic abilities, skills and other personal characteristics required for success in the law enforcement officer and correctional officer positions, based on findings from a rigorous state-wide research project – a job task analysis (JTA).

Minimum Competencies

- Written Comprehension
- Written Expression
- Memorization
- Deductive Reasoning
- Inductive Reasoning
- Personal Characteristics/Behavioral Attributes

These "minimum competencies" were adopted by the Criminal Justice Standards and Training Commission (Commission) as pre-requisites for enrollment in Florida Commission-certified training centers. The Criminal Justice Basic Abilities Test (CJBAT), developed by Industrial/Organizational Solutions (IOS), Inc., measures these minimum competencies and is used to ensure candidates meet the minimum requirements for the job of a law enforcement or correctional officer.

Examination

IOS' CJBAT measures the defined "minimum competencies" in three separately-timed sections as follows: Section I - behavioral attributes; Section II - memorization; and Section III – written comprehension, written expression, deductive reasoning, and inductive reasoning. In total, there are 97 questions on the CJBAT. You will have $1\frac{1}{2}$ hours to complete the exam.

Section I

This section of the CJBAT measures various job-related behavioral attributes that indicate how successful you will be as a law enforcement or correctional officer. This section contains 47 items. You will be given 20 minutes to complete this section.

Section II

This section of the CJBAT consists of memorization items. You will be presented with images and asked to memorize as many details as possible. You will then answer questions about the images presented. This section contains 10 items. You will have 1 minute to review a picture and 1 ½ minutes to answer the questions associated with that picture.

Section III

The CJBAT assesses four additional distinct cognitive abilities: written comprehension, written expression, deductive reasoning, and inductive reasoning. This section contains 40 items. You will have 1 hour to complete Section III.

Passing Score

In order to receive a passing status on the CJBAT, candidates must obtain a score of 70 or higher across all three sections. In addition, a candidate must correctly respond to at least 30 of the 50 questions contained within Sections II and III. The CJBAT only produces a pass/fail result. No scores will be provided to candidates, academies, or agencies.

Law Enforcement vs. Corrections Examinations

The questions on the CJBAT for law enforcement officers will be, for the most part, related to law enforcement; the questions will involve situations that police and law enforcement officers encounter on the job, such as collecting evidence or issuing citations. The questions on the CJBAT for correctional officers will be, for the most part, related to corrections; the questions will be about incidents inside prisons and other correctional facilities. These examinations do not require any previous experience or outside knowledge. Use ONLY the material provided in the questions or accompanying passages as a basis upon which to choose your answers.

Study Aids & Preparation Materials

Study aids and preparation materials are available for sale at the IOS, Inc. website (https://iosolutions.com). Alternatively, you can simply search for "CJBAT" on the IOS web-store to find the related products for sale.



Physical Ability Test (PAT) Cost \$40.00

The PAT was developed by the Florida Department of Law Enforcement, Criminal Justice Standards and Training Commission, to assess physical attributes, which reflect core enabling knowledge, skills and abilities and essential tasks common for law enforcement, corrections and probation officers.

If paying with a debit or credit card, candidates interested in taking the PAT may register and pay by choosing either the calendar or "Register Now" at the home page at http://www.tcpublicsafetytraining.com/. Payment must be made prior to the testing date. You must have a physician complete the Medical/Physician's Clearance to Test Form before you may participate in the PAT. Space is limited to 30 participants per testing date. You must preregister for the test.

No one will be allowed to sign up on the day of the test.

PRACTICE PAT DATES ARE NOW BEING OFFERED - SEE LIST OF PAT DATES FOR ADDITIONAL INFORMATION

Test Day Procedures

- A Physician's Clearance to Test Form must be completed and either on file in the Selection Center or turned into the instructors on the day of the test before you can take the PAT.
- If your name is not on the printed sign-in sheet you may not take the test. Any rescheduling of test dates must be approved by The Selection Center Coordinator in advance of the testing date.
- No shows- Anyone not calling ahead to reschedule their test date <u>will forfeit their testing fees</u> for that test. You will be required to repay for the test.
- Valid picture ID is required. No expired licenses will be accepted.
- If you do not have a picture ID, you will not be allowed to take the PAT.

Retesting Policy – Candidates will be allowed to retake the test at the next available testing session. A testing fee of \$40.00 is required to retake the test. **TESTING FEES ARE NON-REFUNDABLE**

PHYSICAL ABILITY TEST (PAT) DESCRIPTION



(Required clothing - T-shirt, shorts, or sweat suits and running shoes)

Passing Score – 6 minutes 4 seconds

Test Score Is Valid For 6 Months

The PAT test begins with applicant seated in full size automobile, seat belt on, with hands at the 10 and 2 o'clock positions on the steering wheel. Around the applicant's waist is a pull-away flag belt with ribbons (flags) positioned over each hip. Trunk key is in the vehicle glove compartment, which is in the closed position. If the vehicle has a trunk latch (cover), it is placed in the open position revealing the trunk lock. In the front center part of the trunk is positioned a weapon (revolver) and a baton.

On the command "go" the stop watch is started and the applicant removes hands from steering wheel, unfastens seat belt, opens glove box and removes key, then exits the vehicle (the glove box and the car door are left opened). The applicant moves to the back of the car where the key is inserted in the lock and the trunk opened. Immediately after opening the trunk the applicant touches each ribbon with the opposite hand from behind the back and the flag belt is pulled away, letting it fall to the ground. The weapon and the baton are removed from the trunk; the trunk is closed with the key remaining in the lock. Immediately after placing the weapon on the nearby bench, five feet from the left rear taillight, the applicant proceeds with baton in hand to the beginning of the 220-yard run.

Carrying a baton, the applicant runs 220 yards on a flat surface to the entrance of the obstacle course. Upon completion of the 220 yard run, the applicant passes through the pylons at the entrance to the obstacle portion of the course. Ten feet into the obstacle course the applicant must climb a 40-inch wall followed by a series of three (24, 12 and 18 inch) hurdles five feet apart located 10 feet beyond the way. Ten feet beyond the final hurdle, the applicant encounters the first of nine pylons in a single row spaced five feet apart. The applicant must serpentine through the pylons. Ten feet beyond the last pylon the applicant must crawl under a 27-inch high, eight-foot-long low crawl area after which the applicant stands, moves to the pylons located seven feet beyond the low crawl and places the baton beside one of the pylons. Note: If the applicant knocks over a hurdle or pylon, they immediately stop and repeat that portion of the obstacle course. A test administrator sets the pylon and hurdle upright again.

The applicant then sprints 50 feet, grabs the handles on the 150-pound dummy and drags it 100 feet on a cut grass surface. Upon completion of the dummy drag the applicant sprints 50 feet back to the pylons, picks up the baton and reverses course through the obstacles. After the wall climb the applicant moves to the pylons and once again repeats carrying a baton 220 yards on a flat surface.

After completing the 220-yard run, the applicant places the baton on the bench, picks up the weapon, assumes a firing position while keeping arms completely outstretched at shoulder height and parallel with the ground, firing six rounds each using the dominant, then non-dominant hand (12 rounds all together).

Following the weapons fire, the trunk is opened, the weapon and baton are placed inside the trunk and the trunk is closed. After the key is removed from the trunk lock, the applicant re-enters the vehicle, closing the vehicle door, places the key in the glove box, closes the glove box, re-fastens the seat belt and places both hands on the steering wheel, at which time the test ends.



Criminal Justice Institute

Medical / Physician's Clearance to Test Form

Name of Participant _____

Dear Physician:
The purpose of this communication is to inform you of the above named individual's intentions with regards to participation in the Indian River State College pre-enrollment physical abilities test as established by the Florida Department of Law Enforcement. We are aware of the fact that strenuous physical activity may be inadvisable for some individuals. As such, we request that you indicate whether the above named participant has any medical condition or disorder that would preclude participation. It must be emphasized that we are not asking you to assume responsibility for the participant while participating in this test. Rather, we merely want to have as much information as possible when making decisions concerning applicability of testing.
The testing program will consist of a series of physical abilities tests conducted at our training site. The battery of job-related field tests is intended to be completed in the fastest possible time and will require maximum effort by the participant. Tests are designed to measure balance, muscular endurance and strength, flexibility, anaerobic power and capacity, fine motor skill and aerobic power. Tests will include two 220 yard runs, dragging a 150 pound object 100 feet, jumping over obstacles (12-24 inches high), climbing over a wall (40 inches high), two 50 foot-sprints and movement around a series of pylons.
Ultimately, the primary goal of this testing is to determine whether the participant is capable of performing minimum standards appropriate to law enforcement, corrections or correctional probation.
I have examined this participant and his/her medical history, and based upon my evaluation I recommend that:
Participation is not advisable at the present time.
If you advise against participation, please do not disclose the participant's medical condition on this form.
Within a reasonable degree of probability, no medical condition or disorder exists which precludes this participant from participation in the physical abilities tests as described.
Date:
Signature of Physician:
Printed Name of Physician:License # Address of Clinic:
Address of Office.

THANK YOU FOR YOUR COOPERATION!



PRACTICE PAT DATES ONLY PHYSICAL AGILITY TEST (PAT) DATES FOR 2024

TREASURE COAST PUBLIC SAFETY TRAINING COMPLEX (PAT COURSE IS NEXT TO LAKE ON RIGHT HAND SIDE OF COMPLEX)

July 18, 2024 - 8:30 AM August 15, 2024 - 8:30 AM September 12, 2024 - 8:30 AM October 10, 2024 - 8:30 AM November 21, 2024 - 8:30 AM

These are PRACTICE dates ONLY for the PAT Test**Under NO circumstances will time be applied as the Official PAT



PHYSICAL AGILITY TEST (PAT) DATES FOR 2024

TREASURE COAST PUBLIC SAFETY TRAINING COMPLEX (PAT COURSE IS NEXTTO LAKE ON RIGHT HAND SIDE OF COMPLEX)

June 27, 2024 - 8:30 AM

September 5, 2024 - 8:30 AM

September 26, 2024 - 8:30 AM

October 24, 2024 - 8:30 AM

November 14, 2024 - 8:30 AM

December 5, 2024 - 8:30 AM



Indian River State College



Treasure Coast Public Safety Complex Criminal Justice Training Institute

Region XI Selection Center

Personal History Questionnaire*

(PHQ - Pages 1 - 23)

- Prior to starting this application, please read the Selection Center
 Policy Manual, and sign the letter of understanding on the last page.
- The Personal History Questionnaire (PHQ) must be completed by the applicant.
- Print neatly so all answers are legible. Read the "Reminder Page"
- <u>Do not leave anything unanswered</u>, complete all questions. If a question does not apply to you, please put <u>N/A</u>. An incomplete application will not be accepted.
- Please follow all instructions. No White-Out allowed.
- MAKE A COPY OF COMPLETED APPLICATION BEFORE SUBMITTING.
 This application will be the primary source when applying to other agencies.

SelectionCenterTestingFees:

The total fee for the Region XI Selection Center Process is \$600.00. This covers the cost of the CVSA evaluation, Integrity exam, fingerprinting and background check. You are responsible for paying the medical doctor of your choice for your medical exam. An additional fee of \$30.00 will be charged by the company providing the drug screen. All tests will be arranged for you by this office EXCEPT the medical exam. If you have not already done so, you must first take the Basic Ability (BAT) and Physical Ability (PAT) tests. You can schedule these tests online at www.tcpublicsafetytraining.com The BAT test is \$39.00 and the PAT test is \$40.00. You must have a Physician's Release form to take the PAT.

All applicants returning the Personal History Questionnaire must make an appointment and must include all documents requested. This process could take an hour or longer and includes an interview with the Selection Center Coordinator. Professional dress is required for this formal interview.

REGION XI
SELECTION CENTER
Personal History Questionnaire



(P	Н	0
•	-		-

LE
CO

Willfully or knowingly falsifying this application will result in disqualification from the selection center process or if discovered during or after testing can/will result in termination of the selection center process.

Attach a full face passport style photograph of yourself.

Photo

NOTICE OF COLLECTION OF SSN: FDLE has asked that you provide your social security number (SSN).

The decision to provide your SSN is not mandatory and at your option, but failure to provide your SSN may result in a delay in processing your application or reque st. If you provide your SSN, FDLE will use it for

purposes of identification, and may share the information with other agencies for the same purpose. FDLE's request for your SSN is authorized by state law because it is imperative for the performance of FDLE's duties and responsibilities pursuant to Section119.071(5)(a)2.a.II,F.S.

Photo - Must be no more than six months prior to submitting this application t for your SSN is authorized 119.071(5)(a)2.a.ll,F.S.

NAME:			
First Name	Middle Name	Las	t Name
ALIAS (S), Maiden Name, Nickname,	or other changes in name. Inc	lude official document	c(s) to show name change.
ADDRESS:			
STREET ADDRESS		AF	PARTMENT NUMBER
CITY	DUNTY	STATE	ZIP CODE
Mailing Address if Different that St		L SECURITY NUMBE	R
E-MAIL	DATE OF BIRTH	AGE	PLACE OF BIRTH
ETHNIC ORIGIN			
White Asian or Pacific Islander Hispanic Black, Non-Hispanic American Indian or Alaskan Nati Other	ve		

CITIZENSHIP: United States Citizen? Yes No
Naturalized Certificate No
Country of Origin
Date, Place and Court
HEIGHT:WEIGHT:COLOR OF EYES:COLOR OF HAIR:
SCARS, TATTOOS, AND/OR DISTINGUISHING MARKS: (INCLUDE LOCATION & DESCRIPTION):
MARITAL STATUS:
1. Single
2. Married
3. Engaged
4. Separated
5. Divorced
Are you currently living with your spouse? If not, state reason
Cohabitant – A person cohabitating with you whom you share a bond of affection or a roommate.

Name	Address	Telephone	Date of Birth	Employer's Name and Address	Roommate Yes or No

Information concerning marriages: (List all marriages)

Date Married	Where Performed (City & State)	Spouse's Complete Name (include Maiden Name)	DOB

Name and Address of Spouse(s) if divorced or separated. (ATTACH COPIES OF DIVORCE) Date of order or decree Name Address where Issued (Court & **Phone Number** State) List all your children, natural or adopted, to include step children, and give the following information: **DOB** POB Address Living With Supported by Name If not, give details: No Are you now supporting all natural, adopted and stepchildren Yes OTHER DEPENDENTS: If you claim income tax exemptions for support of dependents other than your spouse and children, provide the following information: % of Support Relationship Name **Address** Provided

FAMILY: List in the order given, all immediate family members even though deceased. Include any others you have resided with or with whom a close relationship existed or exists.

Relationship	Name	Present Address	Phone	Birthdate	Occupation
Father					
Mother-Maiden					

RESIDENCES: List chronologically all addresses for the past 15 years including residences while at school and in military. For college on-campus residences, give dormitory name, city and state. If residence in military service cannot be shown as street address, indicate complete military unit designation and location by city and state. If post office box, give location of post office. IF YOU RENT, PLEASE PROVIDE LANDLORD NAME AND TELEPHONE NUMBER

Own/Rent	Your Address: Include Street, City, County and State
From: To: Own Rent	

From: 10: Own Rent	
From: To: Own Rent	
From: To: Own Rent	
From: To: Own Rent	
From: To: Own Rent	
From: To: Own Rent	
From: To: Own Rent	
•	•

List Neighbors OR References (At Least TWO): Give complete names and mailing addresses.

Name	Street Address, City, State & Zip Code	Telephone No.

EDUCATION: <u>List all elementary, junior high, and high schools attended</u>: (Attach copies of high school, GED Diploma & Scores) NOTE: IF HOME SCHOOLED documentation that the education program has met the requirements of Section 1002.41, F.S., or of the Department of Education from the state where the home school program was completed. [11B-27.0021 (1) (d)].

		Dates Attended		Years	Graduated	
Full Name	Complete Address	From	То	Completed	Yes	No

HIGHER EDUCATION: List Information below for all colleges or universities attended: (Attach copies of transcripts and/or diploma) (YOU ARE RESPONSIBLE FOR HAVING TRANSCRIPTS SENT TO IRSC'S ADMISSIONS OFFICE)

Name and Location of	Dates Attended		a	
College or University	From	То	Credit Hours	Degree Received & Year it was Received

Other schools or training (trade, vocational, business, specialized, or military): Give the name, location, dates attended, subjects studied, certificate, and any other pertinent data. (Attach copies of certificates)

Date From	s To	Name of School and Location (Complete Address)	Courses Studied	Certi Yes	ficate No

FOREIGN LANGUAGE: Do you speak, read, write or understand any foreign languages? Yes No If "Yes", provide information below.													
	Language	Re	ading		Speak	ing		Unde	rstanding	5	W	riting	
		Excellent	Good	Fair	Excellent	Good	Fair	Excellent	Good	Fair	Excellent	Good	Fair

EDUCATION CONTINUED: Please answer the following questions. <u>If you answer "YES", provide details at the bottom of this page.</u>

	YES	NO	
1			Were you ever suspended or expelled from an education facility in high school or college?
2			Were you ever subject to disciplinary action while in high school or college?
3			Were you ever held back in a high school year?
4			Did you ever receive any awards or honors in school? (attach copies)
5			Have you had any specialized training or courses? (attach copies)
6			Do you have any special skills?
7			Can you operate any special equipment?
8			Are you currently enrolled in school?
9			Can you type? (If yes, how many words per minute?)
10			Do you have any computer experience?

Comments:

MILITARY - (Attach your DD214 with separation codes)

1.	Have you ever served in the military of the United States? Yes No							
2.	If you have not served in the military, are you registered for Selective Service? Yes No (To find your Selective Service information, please go to www.sss.gov . Males between 18-26 should be registered. Look under History or Records to retrieve your information.)							
	If yes, Selective Service Number Date Registered:							
3.	Branch of Service Company Ship							
4.	Highest Rank Held							
5.	How many periods of active military service have you had?							
6.	List all medals and decorations awarded to you as a member of the armed forces.							
7.	Type of discharge?							
	Honorable							
	General							
	Medical							
	Honorable Conditions							
	Dishonorable							
	Other							

8.	Give date ar	nd location	of entrance to activ	ve duty		
9.			of active military se To:	ervice: From:	To:	
10:	Are you kno Reserve For		·	or inactive duty of any Which: Active Inac		nited States
11.	Are you nov	v or were y	ou ever a member o	of the National Guard	? Yes Y No Y]
	State		Regiment	Unit	Raı	nk
	From:	To:	Type of Disc	harge	Clearance	
12.	-	nin's mast	or company punishi	harges, or were you the ment, <u>or any other dis</u> Y If yes, please ex	ciplinary action	
13.	List any disc EMPLOYME		ction taken against y	you in the National Gu	ard or other res	erve unit:
EMI	PLOYMENT:					
1.	(except milit	ary) Yes		orced to resign because o giving name and address		
2.	Have you rec workplace?		ten warning, been offici	ally reprimanded, suspend Yes No	ded, or disciplined	for misconduct in
3.	Do you objec	t to wearing	a uniform?	Yes No		
4.	Do you objec	t to working	nights?	Yes No		
5.	Have you had	d experience	with shift work?	Yes No		
6.	placing your	present or n	nost recent job FIRST. In	s to include part-time, ten iclude military service in p rovide copies of tax return	proper sequence an	
FR	OM DATE	NAME OF I	EMPLOYER (Company)	PART-TIME FU	LL-TIME	JOB TITLE
ТО	DATE	MAILING A	DDRESS	DESCRIPTION	OF DUTIES	TELEPHONE NUMBER
L		1				

SALARY END	REASON FOR LEAVING		FAX NUMBER
FROM DATE	NAME OF EMPLOYER (Company)	PART-TIME FULL-TIME	JOB TITLE
TO DATE	MAILING ADDRESS	DESCRIPTION OF DUTIES	TELEPHONE NUMBER
SALARY BEGIN	CITY, STATE, ZIP CODE		NAME OF SUPERVISOR
SALARY END	REASON FOR LEAVING	1	FAX NUMBER
FROM DATE	NAME OF EMPLOYER (Company)	PART-TIME FULL-TIME	JOB TITLE
TO DATE	MAILING ADDRESS	DESCRIPTION OF DUTIES	TELEPHONE NUMBER
SALARY BEGIN	CITY, STATE, ZIP CODE	-	NAME OF SUPERVISOR
SALARY END	REASON FOR LEAVING		FAX NUMBER
			1
FROM DATE	NAME OF EMPLOYER (Company)	PART-TIME FULL-TIME	JOB TITLE
TO DATE	MAILING ADDRESS	DESCRIPTION OF DUTIES	TELEPHONE NUMBER
SALARY BEGIN	CITY, STATE, ZIP CODE	-	NAME OF SUPERVISOR
SALARY END	REASON FOR LEAVING		FAX NUMBER
FROM DATE	NAME OF EMPLOYER (Company)	PART-TIME FULL-TIME	JOB TITLE
TO DATE	MAILING ADDRESS	DESCRIPTION OF DUTIES	TELEPHONE NUMBER
SALARY BEGIN	CITY, STATE, ZIP CODE	-	NAME OF SUPERVISOR
SALARY END	REASON FOR LEAVING		FAX NUMBER
FROM DATE	NAME OF EMPLOYER (Company)	PART-TIME FULL-TIME	JOB TITLE
TO DATE	MAILING ADDRESS	DESCRIPTION OF DUTIES	TELEPHONE NUMBER
SALARY BEGIN	CITY, STATE, ZIP CODE		NAME OF SUPERVISOR
SALARY END	REASON FOR LEAVING		FAX NUMBER
FROM DATE	NAME OF EMPLOYER (Company)	PART-TIME FULL-TIME	JOB TITLE
TO DATE	MAILING ADDRESS	DESCRIPTION OF DUTIES	TELEPHONE NUMBER

SALARY BEGIN	CITY, STATE, ZIP CODE		NAME OF SUPERVISOR
SALARY END	REASON FOR LEAVING		FAX NUMBER
FROM DATE	NAME OF EMPLOYER (Company)	PART-TIME FULL-TIME	JOB TITLE
TO DATE	MAILING ADDRESS	DESCRIPTION OF DUTIES	TELEPHONE NUMBER
SALARY BEGIN	CITY, STATE, ZIP CODE		NAME OF SUPERVISOR
SALARY END	REASON FOR LEAVING		FAX NUMBER

VEHICLE OPERATOR'S LICENSE: The purpose of the following questions is to determine general driving ability. If you answer "YES" to #1 though #3 and/or #7 through #11, give details on a separate sheet of paper.

2. Has you separate 3. Was you 4. Have yo	e sheet ir driver's lic e sheet ur driver's lic	ense ever been revok	ense by any State? - If Yi				
3. Was you 4. Have yo	e sheet ur driver's lid		ed or suspended? - If YE	C mlagge gymlain an			
4. Have yo		. 10		s, please explain on			
	ovor roce	cense ever restored?	- If YES, please explain o	n separate sheet			
5. Have yo	u ever rece	ived a traffic citation?)				
	u ever beer	n involved in a motor	vehicle accident?				
6. Have yo	ou ever had a	any accident while op	erating an emergency v	ehicle?			
7. Do you h		affic citations, which y	ou failed to pay? If Yes, p	please explain on			
8. Do you h	have any pa	rking tickets you faile	ed to pay? If yes, please e	explain on separate			
			e withdrawn or revoked, yes, please explain on s				
alcoholi			a motor vehicle while u es, or controlled substa				
Have you influence	u ever refus e of alcohol		ath, blood, or urine test to all substances, or contro				
f "Yes" please	give state	es.	nother state? Yes			!	ı
			rom all the states in wh		river's	license	.)
and Motor Vehic only Florida dri If you answered	cles. Reco iving reco	ords may be obtain rds that will be ac	lorida driver history fed in person or online cepted.	e (<u>www.flhsmv.gov</u>)	. DMV	records	s are the
nit and run.		Locations		Compact Acres	.a.t /£	.va1	المراد ال
Date: Police Investig	gation	Location: Who was charged wi		Cause of Accident (for example ran red light careless driving etc.)			
Yes No Injury Non-injury		disposition?					
Date:		Location:		Cause of Accide		xample	ran red light,
Police Investig Yes No Injury Non-injury	ation	Who was charged wi disposition?	th accident and court	careless driving	etc.)		

Location (Street, City, & State)		Approximate Date	Nature of Violation	Penalty or Dis	Penalty or Disposition		
Location (5	treet,	City, & State)			Nature of Violation	remaily of Disp	position
all vehicle	s tha	at you current	tly ow	n or operate:			
YEAR		MAKE		MODEL	COLOR	TAG NUMBER	OWN
				WODEL		TAG NOMBER	YES
							165
ou preser	ntly h	ave automob	oile Lia	ability insurance Ye	s □ No □ List ti	he following infor	mation:
NAME O	F	POLICY	oile Lia		s □ No □ List to		DATES OF
	F		oile Lia				DATES OF COVERAGE
NAME O	F	POLICY	pile Lia				DATES OF
NAME O	F	POLICY	oile Lia				DATES OF COVERAGE From: To:
NAME O	F	POLICY	oile Lia				DATES OF COVERAGE
NAME O	F	POLICY	oile Lia				DATES OF COVERAGE From: To: From:
NAME OI COMPAN	F Y	POLICY NUMBER		COMPANY ADDRI			DATES OF COVERAGE From: To: From:
NAME OI COMPAN	F Y	POLICY NUMBER					DATES OF COVERAGE From: To: From:
NAME OI COMPAN	F Y	POLICY NUMBER		COMPANY ADDRI			DATES OF COVERAGE From: To: From:
NAME OI COMPAN	F Y	POLICY NUMBER		COMPANY ADDRI			DATES OF COVERAGE From: To: From:
NAME OI COMPAN	F Y	POLICY NUMBER		COMPANY ADDRI			DATES OF COVERAGE From: To: From:
NAME OI COMPAN	F Y	POLICY NUMBER		COMPANY ADDRI			DATES OF COVERAGE From: To: From:
NAME OI COMPAN	F Y	POLICY NUMBER		COMPANY ADDRI			DATES OF COVERAGE From: To: From:
NAME OI COMPAN	F Y	POLICY NUMBER		COMPANY ADDRI			DATES OF COVERAGE From: To: From:

ARREST, DETENTION, AND LITIGATION: INCLUDE TRAFFIC ARREST

K	V	No
If you answer "yes" to any of the below questions, YOU MUST SUBMIT ARREST REPORTS AND/OR GIVE DETAILS ON A SEPARATE SHEET OF PAPER. If any of questions resulted in a court case please PROVIDE COPIES OF THE COURT CASE DISPOSITION.	Yes	No
Have you ever been arrested, charged or received a notice or summons to appear, convicted, pled nolo contendere or pled guilty for any criminal violation or detained by ANY law enforcement agency? (Provide court copies for any arrest including arrest(s) where records were expunged or		
sealed i.e., juvenile records.)		
2. Have you ever been advised of your Miranda rights?		
3. Have you ever been the subject of a criminal police investigation?		
4. Have you ever been convicted of a crime?		
5. Have you ever been required to pay a fine? (other than traffic)		
6. Have you ever been reported as a missing person?		
7. Have you ever been fingerprinted by a law enforcement agency for criminal reasons?		
8. Have you ever had a criminal record sealed or expunged?		
9. Have you ever committed perjury or made a false statement or affirmation of any type?		
10. Have you ever been placed on probation?		
11. Have you ever been served with a domestic violence protective order restraining order or a no contact order?		
12. Have you EVER been arrested for an offense involving domestic violence or a crime of violence against your child, dependent, cohabitant, spouse or legally recognized civil union/domestic partner, former spouse or legally recognized civil union/domestic partner, or someone with whom you share a child?		
13. Have you ever committed or been involved in an undetected crime of any type? Undetected crime is any criminal act for which you have not been caught, i.e., underage drinking, petit theft, shoplifting, stealing from your employer, burglary, use of illegal substance, or anything else illegal.		
14. Have any members of your immediate family ever been arrested for or convicted of a criminal offense?		
15. Have you ever been investigated for animal, child or elder abuse?		
16. Do you know of anyone who might try to harm you in any way?		
17. Have you ever had to call the police to your home?		
18. Has a neighbor ever had to call the police on you ?		
19. Do you have an on-going affiliation or contact with a convicted felon?		
[L		

NOTE

Criminal records ordered sealed under Section 943.058, Florida Statutes, are available from the FCIC System for inspection by a criminal justice agency for purposes of criminal justice employment. The applicant is to be advised that applicant may not lawfully deny arrests or convictions, notwithstanding adjudication being withheld or the sealing or expunged of arrest/conviction records. The applicant is being advised that a misdemeanor arrest or conviction may not necessarily disqualify applicant.

CIVIL							
1. Have you or your spouse ever been a plaintiff or defendant in a court action? (Include any liens, lawsuits, ban domestic violence injunctions, etc.) Yes No						uptcy,	
aomestic	violence	injunctions, etc.) Yes	SINO				
If yes, giv	e date, pla	ace or court, case nur	nber, names of involved pa	rties, nature of	action, and final disposition.		
·							
POLYGRAP	H EXAM	IINATION					
		polygraph, Computer	Voice Stress Analyzer (CVS	A) or any other	truth verification examination	າ for a job	
or other reas		' please submit detail	s helow				
10310		picase submit detail	5 DCIOW:				
Date	l _E :	xaminer's Name	Location		Purpose		
<u> </u>	•						
Did you pas	ss the po	olygraph? Yes 🗌	No \square If "no" explain	on a separa	te sheet of paper.		
MEDICAL							
A.	Are y	ou presently unde	er doctor's care?				
В.	-	or's Name, Address					
C.	Are y	Are you taking a prescribed medicine? (Please list and for what treatment?)					
D.	Past	and Present Pers	onal Health History (ch	eck if applic	able)		
	4	D:	a la a sur a sur a suba sila a				
	1. 2.	Diseases of the Diabetes	e heart and arteries				
	2. 3.	High blood pre	CCIITA				
	3. 4.	Anemia	SSUIC				
	4. 5.		s (Chest Pains)				
	5. 6.	Asthma	s (Chest Fams)				
	7.	Epilepsy					
	8.	Lung Disease					
	9.	_	muscular problems				
	10.	Stroke	musculai problems				
	10. 11.	Abnormal ches	et v-rav				
	12.	Cancer	ot A-ray				
	12. 13.	Smoker					
	13. 14.	Eye					
		∟y ∪					

MENTAL HEALTH

- 1. Have you ever consulted with, been cared for, or hospitalized by a mental health professional (for example, a psychiatrist, psychologist, licensed clinical social worker, etc.)? Yes or No
- 2. Have you EVER been diagnosed by a physician or other health professional (for example, a psychiatrist, psychologist, licensed clinical social worker, or nurse practitioner) with psychotic disorder, schizophrenia, schizoaffective disorder, delusional disorder, bipolar mood disorder, borderline personality disorder, or antisocial personality disorder? Yes or No

personant	uisoru	ici, oi untisociai	personan	ty uis	oraci: ics	01 140				
PERSONAL D	ATA									
		with any mem bee, St. Lucie, a						cies loca list who		at
Name of Officer			Relations	hip to	you		Agency	Name		
List all clubs and	d societi	es of which you a	re or have b	een a	a member.					
Name		A .1.1			Diverse	D iti			Date	
Name		Add	ress		Phone	Positi	on	То	From	
									<u> </u>	
A. Have you pre Yes		submitted an app If y			oyment with a			/Correction	ons agen	cy?
Date		Name of Agen	су		Position	า	Dis	position		İ
										Ī
										Ī
										ì

B. Have you e	ever had a background check don	_	ment/corrections agency?	
			nis or any Selection Processing C other FDLE authorized training s	
Yes	No If yes, give Cen	ter/Agency		
D. Have you eve	r been denied entry to a law enfo	orcement or corrections academ	y or agency? YES NO	
E. Are you now on an	y other agency's eligibility list? Y	/es No No	yes, give details below:	
F. Have you ever bee If yes, give details	n denied employment with a law	·	ncy? Yes No	
Additional Space For D	etails:			
				_
				_
SOCIAL MEDIA				
	or currently maintain, any	social networking accou	nts? If yes, please list then	n all
below:	or carrently maintain, any	, coolai notironiing accou		
Platform Name	User or Screen Name	URL (Web address)	Are you active?	
	_			
	<u></u>			
	accessed any adult website form? Yes No	e that depicted illegal mat	erial or activity, even if the	depiction
	ly or without proper authorem? Yes No	rization accessed or atten	npted to access any inform	ation

Drug	Common Slang Names	Yes	NO
	Hashish, Has, THC, Dig, Weed, Grass,		
	Green, Bud,		
Cannabis/Marijuana	Sinse, Sinsemillia, gold, Jamaican,		
	Gainesville Green, Greenbud,		
	Rosemary, Stick, Columbian Tai		
Artificial Marijuana – as	,,,,,,,,,,,,,,,,,,,,,,,,,,,,,,,,,,,,,,		
identified by	Spice, K2, etc.		
Florida State Statute			
Fentanyl			
Heroin	Black, Tar, Smack, Codeine, Boy, Methadone, Horse		
	Coke, Blow, Snow, Powder, Flake, Rock,		
	Girl, White,		
Cocaine	Roxanne, Bolo, Crack, Cookie, Weasel,		
	C, Stardust		
	Acid, Sugar, Dot, Microdot, Blotter,		
LSD	Blotter Acid, Big D,	-	
Phencycledine	PCP, PCPY, PEC, Angel Dust, Dust		
Psilocybin Mushrooms	Tea, Shrooms, Bull		
•	Ludes, 747's, Lemons, Quaaludes,		
Methaqualone	Captain Quaalude		
Hydromorphone	Dialudid, D, Big D		
Diazepam	Valium		
Oxycodone	Percodan, Percocet		
Rohypnol	Roofies		
Ketamine	Special K, K		
Methylenedioxymethamphet -amine	Ecstasy, MDMA, MDA, X		
Gamma-Hydroxy Butyrate	GHB, Super-G, Liquid-G, Liquid Ecstacy		
	Goofballs, Goofies, gofers, Barbs,		
	Yellows, Yellow		
	Jackets, Blues, Bluebirds, Reds, Red		
Barbiturate	Devils, Tues, Rainbows, Tunial,		
2010101010	Butbarbital, Phenobarbital, Nembutal,		
	Seconal, Amytal		
	Bennies, Dexies, Speed, Wake-ups,		
	UPS, Pep Pills,		
Amphetamine/	Meth, Crystal, Crystal Meth,		
Mehamphetamine	Benzedrine, Dexe, Drine, Dexedrine,		
Biphetamine	Desoxyn, Medrine, Phen-Di-Metrizine,		
	Methamphetamine, Phentemine,		
	Nitrous Oxide, Nitrous, Glue, Gasoline,		
Miccollengers	Freon, Pam, or		
Miscellaneous other	any other inhalant/propellant, i.e.,		
substances	whipped cream, computer cleaner		
	ICE, GHB, GBL, NEXUS, FANTS-I, EVE,		
Designer drugs by other	Double Stack,		
names	PMA, DXM, CAT, YABA, China White		
Steroids	Anabolic, Androgenic, Testosterone,		
	Roids, Juice		
Abuse any over the counter medications	Any over the counter medications		
Other			
			1

- 1. In your lifetime, have you EVER illegally used, possessed, purchased, manufacture, cultivated, trafficked, produced, transferred, shipped, received, handled or sold of any drug or controlled substance?
- 2. Have you EVER used a prescription drug that was NOT PRESCRIBED for you?
- 3. Have you EVER used or been prescribed legal marijuana?

If you answer "Yes" to question 1, 2 or 3 above, please <u>PROVIDE SPECIFIC AND COMPLETE DETAILS FOR</u> <u>EACH DRUG USED ON A SEPARATE SHEET OF PAPER to include dates. Sign and date the sheet of paper.</u>

ΛI	ററ	\Box	VI I	IC A	\sim E
AL	しし	טחי	Lι	JSA	GE

1	Do you drink alcohol? Yes No If yes, number of drinks weekly
2	. Have you been drunk in the past month? Yes No If yes, how many times?
3	B. Have you ever felt a need to drink to function normally? Yes No If yes, when?
4	Do you ever drink alcohol excessive amounts at one time or drink often? Yes No
	If yes, how often? Reason
5	i. Have you ever consumed an alcoholic drink while driving a vehicle? Yes No If yes, when was the last time?
6	i. Do you ever drive when too drunk to drive safely? Yes No If yes, when was the last time?
7	'. Have you ever provided alcohol to a minor? Yes No
8	Have you ever had an encounter with the police due to alcohol? Yes No
9	Have you EVER been ordered, advised, asked or voluntarily sought, counseling or treatment as a result of your use of alcohol?
GA	MBLING
1.	What types of gambling/waging have you done?
2.	What is the amount you bet?
3.	Do you owe any gambling debts now?
4.	Have you ever borrowed money to gamble?
5.	What is the largest amount you have ever lost?
6.	What is the largest amount you have ever won?

FINANCIAL RECORD

- 1. Have you ever filed a petition under any chapter of the bankruptcy code?
- 2. Have you ever been delinquent on alimony or child support payments?
- 3. Have you ever had a lien placed against your property for failing to pay taxes or other debts?
- 4. Have you ever had any possessions or property voluntarily or involuntarily repossessed or foreclosed or had bills or debts turned over to a collection agency?
- 5. Have you ever had any account or credit card suspended, charged off, or cancelled for failing to pay as agreed?
- 6. Have you had wages, benefits, or assets garnished or attached for any reason?
- 7. Are you currently delinquent on any debt or financial obligation to include credit cards or utilities?

If yes to any of the above, give details on a separate sheet of paper.

Are there any incidents in your life not	t mentioned h	erein, which may reflect upon your suitability to
perform the duties which may be requi	red of you in la	w enforcement/corrections capacity or which
might require further explanation?	Yes	No

If yes, give details on a separate sheet of paper.

PROVIDE THE FOLLOWING WITH YOUR APPLICATION

- PHOTO
- CREDIT REPORT (The three nationwide credit bureaus Equifax, Experian, and TransUnion have a centralized website, toll-free telephone number, and mailing address so you can order your free annual reports in one place. Do not contact the three credit bureaus individually. These are the only ways to order your free annual credit reports: AnnualCreditReport.com or call 1-877-322-8228

SUBMIT COPIES

- BAT and PAT
- HEALTH INSURANCE CARD
- SOCIAL SECURITY CARD
- DRIVERS LICENSE
- BIRTH CERTIFICATE
- NATURALIZATION PAPERS (Proof of United States citizenship)
- HIGH SCHOOL DIPLOMA FROM ACCREDITED SCHOOL RECOGNIZED BY THE FDOE / GED EQUIVALENCY (GED INDIVIDUALS MUST SUBMIT THEIR DEPARTMENT OF EDUCATION DIPLOMA AND THE OFFICIAL TRANSCRIPT WITH TEST SCORES ISSUED.) A GED RECEIVED FROM AN INTERNET SCHOOL MAY NOT BE ACCEPTABLE.
- COLLEGE DIPLOMA OR TRANSCRIPTS
- DD214 (with separation codes)
- ANY CERTIFICATES OR AWARDS YOU MAY HAVE RECEIVED.
- DRIVING RECORD (FLORIDA AND ANY OTHER STATE YOU WERE LICENSED)
- SIGNED LETTER OF UNDERSTANDING, PG.9 OF THE SELECTION CENTER POLICY MANUAL

REMINDER

- Have the applicable documents notarized.
- Do Not Print On Both Sides. *Print single page only*.
- You will also need to submit FDLE CJSTC Form 58 and have it notarized. Form 58 is the 2nd to last form in the application packet.
- If you need to submit any additional information on a separate piece of paper, make sure you put your name on each piece, sign, and date that page. Do it for each page.
- Payment for Selection Center Testing in the amount of \$135 for Phase I testing is due BEFORE you
 return your application.
- Payment for Selection Center Testing in the amount of \$465 for Phase II testing is due BEFORE a phase II interview.
- Medical Forms must be completed and returned to the Selection Center with your PHQ.

Download the following form from www.tcpublicsafetytraining.com: FDLE CJSTC 75, which can also be found in this application packet. This must be filled out and signed by a MEDICAL doctor of your choice (not a chiropractor) and must return the ORIGINAL to us.

MAKE A COPY OF THE COMPLETED APPLICATION

NOTICE OF COLLECTION OF SSN: FDLE has asked that you provide your social security number (SSN). The decision to provide your SSN is not mandatory and at your option, but failure to provide your SSN may result in a delay in processing your application or request. If you provide your SSN, FDLE will use it for purposes of identification, and may share the information with other agencies for the same purpose. FDLE's request for your SSN is authorized by state law because it is imperative for the performance of FDLE's duties and responsibilities pursuant to Section119.071 (5)(a) 2.a.ll,F.S.

THE FOLLOWING IS TO BE EXECUTED PRIOR TO SUBMISSION.

I hereby swear or affirm that there are no misrepresentations or omissions in or falsifications of the statements and answers to questions. I am aware that should this investigation disclose such misrepresentations, falsifications or omission, my application will be rejected; I will be disqualified from applying in the future for any Basic Law Enforcement/Correction Academy training at the Criminal Justice Training Institute of Indian River State College or, if after my acceptance to the Academy Training Program, subsequent investigation should disclose misrepresentations, falsifications or omissions, it will result in immediate dismissal from the training program.

Date	Signature of Applicant
Sworn to (or affirmed) and subscribed before me by means of Physic this day of, By	
Signature of Notary Public – State of Florida	
Print, Type, or Stamp Commissioned name of Notary Public	
Personally Known OR Produced Identification	
Type of Identification Produced	



INDIAN RIVER STATE COLLEGE REGION XI SELECTION CENTER BACKGROUND RELEASE AND WAIVER

I understand that Indian River State College's Region XI Selection Center will be gathering information in connection with my application to enroll in the Criminal Justice Training Program. Any information obtained by a personal history background investigation will be considered in determining my suitability for entrance into the Criminal Justice Training Program.

I hereby knowingly and voluntarily release and agree to defend, indemnify and hold harmless Indian River State College, the Florida Department of Law Enforcement, and the State of Florida (including, without limitation, their respective executives, directors, trustees, employees, agents, insurers, attorneys, assigns, affiliates, predecessors in interest, successors in interest) from and against all liabilities, claims, losses, damages and expenses (including reasonable attorneys' fees and costs) which directly or indirectly arise out of, relate to, or are in any way connected with or based upon the receipt or furnishing of my information, or photograph including without limitation, any and all claims involving personal injury, reputational injury, loss of income, violation of any laws, negligence, gross negligence, breach of warranty, statutory liability, regulatory liability, strict liability, contract, third-party liability or any other theory of law. (Initial) I understand that Indian River State College's Region XI Selection Center is not a hiring agency, and there is no guarantee of enrollment or employment. (Initial) I understand that law enforcement/correctional agencies seeking new employees will have the right to examine all information gathered by the Region XI Selection Center, including, without limitation, the results of my polygraph (CVSA) test, psychological evaluation, Integrity testing and medical evaluation. (Initial) I further knowingly and voluntarily waive any right whatsoever to any information received in connection with my application including, without limitation, the background investigation report, medical report, contact letters, Integrity exam report and polygraph (CVSA) results and report developed through the Selection Center process, including specifically any rights to obtain such information and records pursuant to the Florida Public Records Act, Chapter 119 of the Florida Statutes. I understand that I am waiving statutory rights and do so of my own free will without any coercion whatsoever. The information obtained or accrued through the testing process will be the exclusive property of the Indian River State College Region XI Selection Center. (Initial) I also understand that all fees paid to the date of the termination are non-refundable for any reason whatsoever, and I knowingly and voluntarily waive any right to make a claim for or receive a refund of such funds. (Initial) I HAVE READ. UNDERSTAND AND AGREE TO THE TERMS OF THIS BACKGROUND RELEASE AND WAIVER FORM. Having been fully informed by reading and understanding this document, I hereby knowingly and voluntarily agree that the administration of the "Selection Center" has the sole and absolute discretion and right, authorization, and my concurrence to terminate me from the program at any time during the process, with or without cause. I understand I have the opportunity to appeal such a decision except based upon a low suitability rating on my Integrity test.

Applicant Signature

A photocopy of this background release and waiver form will be valid as an original even though the said copy does not contain an original writing of my signature. (Ir	-
I understand and agree that I have the right to receive a copy of this Background Rowaliver form. (Initial)	elease and
State of	
Sworn to (or affirmed) and subscribed before me by means of Physical Presence Notarization on this day of, 20_ by	
who is Personally Known to me or has producedidentification) as identification.	
Notary Public Signature	



AFFIDAVIT NO MILITARY SERVICE

State of	
County of	
l,	, do hereby swear (or affirm)
that I have never served in any branch of the Arm	ned Forces of the United States of America.
	<u> </u>
Signature	Date
Sworn to (or affirmed) and subscribed before me b	by means of Physical Presence
this day of	
by	, who is personally known to
me or has produced	as identification.
(Type of identifica	tion)
(Signature) Notary Public - State of Florida	
	(Name of Notary typed, printed or stamped)
	(SEAL ABOVE)



AUTHORITY FOR RELEASE OF INFORMATION (Background Investigation Waiver)



CJSTC 58

Incorporated by Reference in Rule 11B-27.0022(2)(a), F.A.C.

To:	Concerned Person or Authorized	APPLICANT'S NAME:
	Representative of Any Organization, Institution or Repository of Records	DATE OF BIRTH:
		LAST FOUR DIGITS OF SOCIAL SECURITY NUMBER:
AGE	NCY REQUESTING BACKGROUND INFO	DRMATION:
ADD	RESS:	
one relea	year, from the date of execution hereof ase to obtain any information pertaining to	employment as a law enforcement, correctional, or correctional probation officer within the state of Florida, I hereby authorize for figure and authorized representative of a Florida criminal justice agency or a Regional Criminal Justice Selection Center bearing this or my employment, credit history, education, residence, academic achievement, personal information, work performance, backgroun and all internal affairs investigations or disciplinary records, including any files that are deemed to be confidential and/or sealed
may	be named for any reason, including any	ce records of arrests, citations, detentions, probation and parole records, or any police reports or other police records in which by files that are deemed to be juvenile and confidential. I hereby direct you to release this information upon the request of the ence. I further authorize the bearer to make copies of these records.
Crim Crim such and	inal Justice Selection Center in fulfilling inal Justice Selection Centers or the Stat records, and employer, educational instituti related personnel, both individually and colle	edge and understanding that these records and information are for the official use of a Florida criminal justice agency or Regional goofficial responsibilities, which may include sharing the records or information with other criminal justice agencies, Regional te of Florida or release to third parties as may be required by Florida public records laws. I hereby release you, as the custodian of ion, physician, hospital or other repository of medical records, credit bureau or consumer reporting agency, including its officers, employees ectively, from any and all liability for damages of whatever kind, which may at any time result to me, my heirs, family or associates becauses to release information, or any attempt to comply with it. A copy of this form will be as effective as the original.
		St. Louis, Missouri, or other custodian of my military record to release information or copies from my military personnel and related medical of Separation, or other official documents from the United States Military denoting discharge status or current active military status to:
or cu liabil or vio <i>Flori</i>	urrent employee to a prospective employer ity for such disclosure of its consequences, plated any civil right of the former or current	from Liability; disclosure of information regarding former or current employees states: An employer who discloses information about a former of the former or current employee upon request of the prospective employer or of the former or current employee, is immune from cive unless it is shown by clear and convincing evidence that the information disclosed by the former or current employer was knowingly fals the employee protected under chapter 760, Florida Statutes. <i>Pursuant to Sections 943.134(2)(a) and (4), F.S., Chapter 2001-94, Laws of unless contrary to state or federal law. Civil penalties may be available for refusal to disclose non-privileged legally obtainable and the contract of the </i>
Appl	licant's Signature	Date
Appl	licant's Address	
		OATH
		Pursuant to Section 117.05(13)(a), Florida Statutes
STA	TE OF	_COUNTY OF
Swo	rn to (or affirmed) and subscribed before	me by means of Physical Presence OR Online Notarization this
day	of	ar, By
Sign	ature of Notary Public – State of Florida	
Prin	t, Type, or Stamp Commissioned name of	f Notary Public
Pers	onally Known OR Produced Iden	ntification
Туре	e of Identification Produced	

Form Effective Date: 5/2021

1 of 1



PHYSICIAN'S ASSESSMENT FDLE Form CJSTC 75

The examination is designed to reveal any medical conditions that would adversely affect the candidate's ability to perform the duties of a sworn law enforcement/correctional officer.

A licensed MEDICAL physician shall be used for the pre-application medical examination, and such medical examination shall use valid, useful, and nondiscriminatory procedures.

All medical reports are the permanent records of the Region XI Selection Center at Indian River State College (IRSC) and copies of such reports are received by IRSC's Region XI Selection Center for review and placed in the candidate's file.

The licensed medical physician is required to return a review of the candidate's physical examination on the FDLE CJSTC 75 form that is enclosed in this application packet.

Please note that the **ORIGINAL** CJSTC **75 form** must be **COMPLETED** and submitted with the application. The completed CJSTC medical form (CJSTC 75) must be submitted with the Personal History Questionnaire.

PLEASE NOTE: Pursuant to s. 943.16(6) F.S., the applicant must have passed the physical examination by a licensed physician, physician assistant, or licensed advanced practice registered nurse, based on specifications established by the commission. The physician credentials may only be that of a MD, DO, ARNP, PA and cannot be a Chiropractor/DC.

Applicants MUST provide the Physical Fitness Conditioning Program with the Physical Fitness Training Plan to the medical provider completing the form CJSTC-75 as per FDLE.

SelectionCenter Suite Criminal Justice Institute Indian River State College 3209 Virginia Avenue Fort Pierce, FL 34981-5596 (772) 462-7961 FAX (772) 462-7959



Law Enforcement

PHYSICIAN'S ASSESSMENT

Incorporated by Reference in Rules 11B-27.002(1)(d) and 11B-35.001(11)(c)14., F.A.C.



CJSTC 75

A	pplicant's Na	me: Last					First						MI
L	ast Four Digit	s of the App	olicant's So	cial Securi	ty Number:								
Н	iring Agency:												
	-						Recruit Training F				ina Discin	lines:	
	Law Enforce	•		mem ana/	Correctional		•	orrectional P			 	illies.	
			L	acriation the		ab dution tha	applicant will per						
	For tra	ining, the pl	ysical fitnes	s conditioni	ng program deve	eloped by the	training center m	st be provided	d.				
S				_	_		n a basic recruit tra						-
Α	requires fi	iring a hand	gun and lon	g gun creat		lead. Defer	nsive tactics traini						mission. Firearms traini agent contamination to t
В	. Physical measures		nditioning a	nd Physica	al Fitness Testii	ng: A BRTP	student shall par	icipate in phys	sical fitnes	s cond	itioning an	nd a fitness tes	and includes the following
	Vert	ical Jump		One M	inute Sit Ups	•	300 Meter Run	•	Maxim	ım Pus	sh Ups	• 1.5 Mil	e Run/Walk
C	. The traini	ng center d	irector has	attached th	e training scho	oľs physica	Il fitness conditio	ning progran	n:	Yes		No	□
					********T	O BE COM	IPLETED BY TI	IE STUDEN	T******	*			
re fu e	espiratory disor inction, chronic pilepsy, genera	der, emphys c obstructive alized seizur	sema (loss o pulmonary es, perniciou	f elasticity/t disease, co is anemia (hinning of lung ti pronary (heart) a	ssues), bron rtery disease in red blood	chial asthma, x-ra e, cerebral (brain) I cells), diabetes (y evidence of blood vessel	pneumoco disease, s	oniosis severe	(black lun or progres	ig), evidence o ssive hyperten:	is, panic disorder or stre f reduced pulmonary (lur sion (high blood pressur rounding lungs), history
р	articipating in t	he basic rec	ruit training _l	program ac	tivities outlined in	n item numb	ers 6A and 6B ab	ve.		ive an	y medical	restrictions tha	t would prevent me from
	tudent's Sign										Date		
T th in	ere is any med	n of this applical or physiove. Disabil	icant is for e ological reas ities, impain	son that wou ment, or lim	uld prevent the a nitations identifie	pplicant from	performing the es	sential function	ns for emp	oloyme	nt or traini	ng as an office	icient to determine wheth r for the discipline indicativitial functions for the office
. Р	hysician's Att	estation:											
													ning the essential function number 3 and/or 4 above
													or performing the essen ected in number 3 and/or
d	squalify the ap	plicant from	employmen	t.	3.13, F.S., requi	• •	-	llowing three	pre-existir	ng con	ditions. H	owever, these	outcomes do not statuto
1	3a. Did	or	did not	rev	veal evidence of	tuberculosis.							
4	3b. Did	or	did not	rev	veal evidence of	heart diseas	Э.						
	3c. Did	or	did not	rev	veal evidence of	hypertension	l.						
						<u></u>							
		ified Advar			•			Printed Nan	ne			Exami	nation Date
. <u> </u>	hysician, Cert ractitioner, or		Assistant's	Signature									
. <u> </u>	ractitioner, or	Physician					Assistant's Lice						ing State

INSTRUCTIONS FOR COMPLETING FORM CJSTC-75

Use this form to document and verify the applicant's compliance with the employment requirements of Section 943.13, F.S., and Rule 11B-27.002(1)(d), F.A.C., and/or with the Basic Recruit Training Program entrance requirements of Rule 11B-35.001(14)(b), F.A.C.

GENERAL INSTRUCTIONS

- The physical examination must be performed by a physician licensed under Chapters 458 or 459, F.S., a certified advanced registered nurse practitioner, or a physician assistant.
- This form or an equivalent form, indicating that the officer is capable of performing the essential functions of the law enforcement, correctional, or correctional probation officer duties for which the applicant is seeking employment, is <u>required for</u> each new employment or appointment of an officer and may <u>shall</u> be used in conjunction with the Patient Information form CJSTC-75A or an equivalent form, to assist the physician, certified advanced registered nurse practitioner, or physician assistant, by providing testing guidelines to examine the applicant. The physical examination shall not be completed more than one year prior to the officer's date of employment or appointment and a CJSTC-75 form completed for one employing agency may not be used by any other employing agency. If the examination is for employment only, sections 6 10 are not required.
- This form, indicating that an applicant is capable of participating in a Basic Recruit Training Program (BRTP), is required if the applicant is entering a BRTP
 and must be completed prior to entrance into a BRTP. The completed form must be maintained in the BRTP course file.
- If an applicant is entering a Basic Recruit Training Program and gaining employment with a criminal justice agency at the same time, a single CJSTC-75 form
 may be completed for the employing agency and for the training center. The original CJSTC-75 form should reside at the employing agency with a copy being
 provided to the training center.

INSTRUCTIONS ON HOW TO COMPLETE THIS FORM

- 1. Applicant's Name: Enter the applicant's full legal name.
- 2. Last Four Digits of the Social Security Number: Enter the last four digits of the applicant's social security number.
- 3. Hiring Agency: Enter the hiring agency's name (if applicable).
- **4. Training Center:** Enter the training center's name (if applicable).
- 5. Request for Employment and/or Training as an officer: Place a check mark in the box for the discipline in which the applicant is being employed or completing training.
- 6. Student Participation in Basic Recruit Training Program Activities. Defensive Tactics (includes chemical agent contamination), Firearms, and Physical Fitness Conditioning and Physical Fitness Testing: High-liability training in defensive tactics, firearms, and chemical agent contamination is a component of the curriculum mandated by the Criminal Justice Standards and Training Commission and participation in the activities is a requirement for successfully completing a BRTP. There is no pass or fail at this time. The test results for each of the five required tests will be recorded on the Academy Physical Fitness Standards Report, form CJSTC-67A as "I" if the student did not perform the test component or "D" if the student was dismissed from the basic recruit training program.
 - A. Defensive Tactics and Firearms Training. Firearms training requires firing a handgun and long gun creating exposure to lead. Defensive tactics training requires sustained physical exertion and chemical agent contamination to the chemicals oleo-resin capsicum (OC) and/or orthochlorobenzalmalononitrile (CS).
 - B. Physical Fitness Conditioning and Physical Fitness Testing. The Physical Fitness Test includes the following measures and are defined as follows:
 - Vertical Jump. This measures leg power by measuring how high a person jumps.
 - One Minute Sit Ups. This measures abdominal, or trunk, muscular endurance. While lying on his or her back, the student will be given one minute to do as many bent-leg sit ups as possible.
 - 300 Meter Run. This measures anaerobic power, or the ability to make an intense burst of effort for a short time period or distance. This component consists of sprinting 300 meters as fast as possible.
 - Maximum Push Ups. This measures the muscular endurance of the upper body. This component consists of doing as many push-ups as possible
 until muscular failure. Males are required to perform the standard push-up and females have the option to perform the standard or modified push-up.
 - **1.5 Mile Run/Walk.** This measures aerobic power or cardiovascular endurance (stamina over time). To complete this component, the student runs or walks a distance of 1.5 miles as fast as possible.
 - C. A physical fitness conditioning program developed by the training school shall be attached to form CJSTC-75 prior to the student's examination by a physician, certified advanced registered nurse practitioner, or the physician assistant.
- 7. **Medical Conditions Regarding Chemical Agent Contamination**. The student shall review the listed medical conditions and list other conditions that may restrict him or her from participating in Chemical Agent Contamination to the chemicals oleo-resin capsicum (OC) and/or orthochlorobenzalmalononitrile (CS).
- 8. Basic Recruit Training Program Activities Certification. The student shall check the appropriate box to indicate if he or she does or does not have a medical condition that would restrict participation in the BRTP activities indicated in item numbers 6A and 6B of this form.

- 9. Student's Printed Name. The student shall print his or her first name, last name, and middle initial.
- 10. Student's Signature and Date. The student shall provide a signature and date to verify the information provided by the student is true and correct.
- 11. Examining Physician: The examining physician shall examine the applicant for any medical or physiological reasons that would prevent the applicant from entry into a BRTP or as an officer for employment purposes, pursuant to the attached job duties and/or physical conditioning program.
- 12. Physician's Attestation: The physician, certified advanced registered nurse practitioner, or physician assistant shall mark the appropriate box attesting that the applicant is capable or not capable of participating in basic recruit training and/or performing the essential functions of the law enforcement, correctional, or correctional probation officer discipline for which the officer/applicant is seeking training and/or employment.
- 13. **Pre-existing Conditions:** The physician, certified advanced registered nurse practitioner, or physician assistant shall mark the appropriate box for each pre-existing condition attesting that the examination of the applicant **Did or Did Not** reveal evidence of the pre-existing conditions listed. These outcomes are not disqualifying for employment.
- 14. Signature: The physician, certified advanced registered nurse, or physician assistant shall sign and print his or her name and enter the examination date.
- 15. License Number: Enter the physician, certified advanced registered nurse practitioner, or physician assistant's license number and licensing state.
- 16. Professional Address: Enter the physician, certified advanced registered nurse, or physician assistant's professional address.



Law Enforcement and Corrections Basic Recruit Training Academy Physical Fitness Conditioning Program

Physical Fitness Training Plan & Wellness Nutritional Component

Introduction

The criminal justice field is both challenging and fulfilling and will require an individual to apply a myriad of skills. To be a well-balanced officer, this occupation requires you to be physically and mentally fit. A physical fitness/wellness training program can help you enjoy your career, prepare you to defend yourself, and enable you to benefit from good health after you retire. You owe it to your colleagues, family, and most importantly, yourself, to achieve and maintain peak physical fitness for a well-balanced career.

This training plan is a resource for those individuals preparing to attend the IRSC/CJI's Basic Recruit Training Programs. Applicants are required to provide this training plan to the respective medical or health professional at the time the Form CJSTC-75 is completed. It is recommended that the applicant consult with the medical or health professional and discuss any personal health questions after reviewing the contents of this guide.

The CJI Instructors provide recruits with a basic foundation for fitness that includes stretching, exercise techniques, and suggestions for improving cardiovascular endurance. Recruits participate in a moderately strenuous physical conditioning program to prepare for both the FDLE Physical Fitness Assessment and to pass the physical agility tests.

What is physical fitness?

Physical fitness is the ability to perform physical activities, such as job tasks, with enough reserve for emergency situations and to enjoy normal activities when off duty.

Major areas of fitness

- Flexibility
 — the ability to move joints and use muscles through their full range of motion.
- Cardio Endurance— the ability to deliver oxygen and nutrients to tissues and to remove wastes, over sustained periods of time. It consists of both aerobic and anaerobic energy systems.
- Muscular Strength- the ability of a muscle to exert force for a brief period of time.
- Upper-body strength, for example, can be measured by various weight-lifting exercises.
- Muscular Endurance— the ability of a muscle, or a group of muscles, to sustain repeated
 contractions or to continue applying force against a fixed object. Push-ups are often used to test
 endurance of arm and shoulder muscles.
- Body composition is also considered an area of physical fitness. Excess body fat increases the workload placed upon the body and decreases the body's ability to dissipate heat.

Hydration

Water is the major component of blood plasma and makes up 60% of the human body. Water transports everything in the body and helps regulate body temperature. Every cell depends on water as the universal medium for carrying out all functions.

Water is lost through urine and sweat and must be replaced with 8-10 glasses of water a day. Generally, the more active an individual, or the larger the individual, then more water should be consumed. You can lose as much as 2 quarts of fluid though perspiration during 1 hour of hard exercise in the heat. The body requires water to function correctly while exercising. To calculate water intake needs, divide body weight by two. The answer relates to the approximate number of ounces of water to drink per day.

If you aren't replenishing fluids lost (through perspiration) with water or a sports drink, your muscles will tire more quickly and you may experience muscle cramps. Your body may also have a hard time keeping its core temperature regulated; this can lead to serious health conditions, such as heat exhaustion or heat stroke.

Here are some other tips to protect against dehydration while exercising:

- Thirst is a sign that you are already dehydrated. Don't wait until you are thirsty to drink water!
- Weigh yourself before and after a workout to estimate sweat loss and fluid intake needs. If weight
 is gained during an exercise session then you are drinking too much. If weight is lost, not enough
 drinking may be occurring.
- Avoid caffeinated beverages, such as coffee and soda, while exercising; they can promote dehydration.
- Keep a bottle of water in your gym bag so you have easy access to fluids.
- Check the color of your urine. If properly hydrated, urine should be clear and light colored. If dehydrated, urine may appear cloudy and dark.

Warm-up & Flexibility

A warm-up serves several functions, including:

- increased blood flow to working muscles and joints
- decreased likelihood of injury
- decrease in pre-event tension
- possible improved performance
- improved flexibility

A proper warm-up of muscles before any physical activity may decrease risk of injury. Spend at least 5-10 minutes stretching and warming up and loosening the muscles. The increased blood flow of such a warm-up will decrease tension in muscles, improve their range of motion and may even improve performance. Warming-up may significantly reduce the chances of muscle pulls, strains, sprains and other such injuries.

When stretching, follow these basic rules:

- Stretch slowly
- No bouncing
- No pain; stretching should feel good
- Stretching is not competitive
- Breathe slowly to help relax

You should always warm-up and cool down properly when exercising.

Cardiovascular Training Program

Aerobic Fitness

During aerobic activities, the intensity of the exercise is low enough for the cardiopulmonary system to meet the oxygen demands of the working muscles. Aerobic activities include bicycling, hiking, swimming, climbing stairs, and running when performed at a low enough intensity.

Anaerobic Fitness

During anaerobic activities, the intensity of exercise is so high that the working muscles demand for oxygen exceeds the cardiopulmonary system's ability to deliver. Since adequate oxygen is not available, waste products, such as lactic acid, accumulate. This type of intense activity can only be short in duration. An example of an anaerobic activity is sprinting.

Speed Training

Speed training involves a repeated series of exercise activities interspersed with rest or relief periods. Speed training is an excellent exercise for improving both aerobic and anaerobic endurance. Running intervals are

performed on a track or a marked course with intensity at a rate much higher than the aerobic phase.

Muscular Strength/Endurance Program

Muscular Strength/Endurance is a resistance program designed to improve total body strength and endurance. This is not a bodybuilding or a power-lifting program but designed to prepare a recruit specifically for the FDLE physical fitness assessments, the physical agility profile tests and the physical conditioning at the CJI.

Circuit training is a very effective and efficient method to improve muscular strength, muscular endurance and cardiovascular endurance. The workout consists of weight lifting at a station for 10-12 repetitions and then moving on to the next exercise station. Rest between exercises should not exceed 30 seconds.

Wellness Nutritional Component

Proper nutrition begins with providing the body all the essential nutrients including carbohydrates, protein, fats, vitamins, minerals and water. Learning to eat nutritiously is not hard. The key is to:

- Eat a variety of foods, including vegetables, fruits and whole-grain products;
- Eat lean meats, poultry, and fish, beans and low-fat dairy products;
- Drink sufficient water: and
- Moderate your intake of salt, sugar, alcohol, and saturated fat and trans-fat. Saturated fats are usually fats that come from animals. Look for trans-fat on the labels of processed foods, margarines and shortenings.

Carbohydrates

Carbohydrates, or "carbs," the primary fuel for energy, come as complex (starches) or simple (sugars). Some carbohydrates (mostly complex) may contain fiber that helps keeps the intestinal tract healthy. It is recommended that carbohydrates make up a significant amount, some estimate 60%, of the total caloric intake, with the majority coming from complex sources.

Carbohydrates are found in fruits and vegetables and grains, and in refined form in everything from candy bars to cakes.

Complex carbohydrates are long strings of simple carbohydrates. Because these take longer to process in our bodies, they provide a less readily available, but more sustained, form of energy. Examples include starchy foods such as potatoes and pasta, as well as many of the commercially available sports gels and drinks.

Protein

Proteins are complex chains of molecules called amino acids that are essential for tissue growth and muscle development. They have a secondary purpose as fuel in the absence of carbohydrates and fats. Protein should be approximately 15% of the daily caloric intake. Age, body weight, and athletic activity might also affect the required amount.

Protein is the building block for muscles; while simply eating large amounts of protein will not result in muscle formation, exercising without adequate intake of protein will cause muscle wasting.

Protein is most commonly ingested in the forms of meat, poultry or fish. Vegetarians obtain their protein from tofu and other soy products. Commercially available protein formulations are principally composed of whey, a milk derived protein. Whey is also found in many protein meal supplement bars.

Fats

The primary purpose of fats is to serve as body fuel. Fats also help absorb certain vitamins, build cells, provide insulation and cushion vital organs. The daily caloric intake should contain 20-30% fat.

There are three types of fat: saturated, monounsaturated and polyunsaturated. Studies have shown that monounsaturated fats increase the levels of high-density lipoprotein (a.k.a. good cholesterol) and lower

levels of low-density lipoprotein (a.k.a. bad cholesterol). Saturated fats lower the good cholesterol while increasing the bad cholesterol. It is recommended that one limit saturated fats for a more healthful diet.

Vitamins and Minerals

Vitamins are organic substances that act as regulators for various physiological processes of the body. Minerals are inorganic elements with similar responsibilities. Vitamins are chemical compounds that serve as important co-enzymes in many chemical processes in the body. All are needed in small quantities on a daily basis. Here is a partial list of commonly discussed vitamins along with their principal functions and where they may be found.

- Vitamin A: Necessary for color and night vision. Found in orange and yellow vegetables.
- Vitamin B Complex: A series of vitamins, the most important of which are B1, B6 and B12. B1& B6 are required for neurological function. B12 has an important role in blood cell formation. B vitamins are found in grains and meats. Most breads and cereals are fortified with B1 and B6. B12 is obtained principally from meats.
- **Vitamin C:** A free radical scavenger, vitamin C has important functions for connective tissue, disease maturation and has a role in immune function. It is found principally in citrus fruits.
- **Vitamin D:** Required for proper bone development. Synthesized in the body when the skin is exposed to sunlight, it is also found in milk.
- Vitamin E: Another free radical scavenger, this vitamin has an important role in protecting against the formation of mutated DNA. Vitamin E is found in nuts, vegetables, fish and other meats.

 Vitamin K: Vitamin K is important for the formation of important proteins that control bleeding. It too is found principally in nuts and vegetables.

Weight Control

There are many conflicting theories, principles, books, articles, etc. on how to lose weight. Be cautious of the "too good to be true" fad diets or supplements. More harm than good usually is the end result. A prudent diet contains all the essential nutrients and food when eaten in moderation. Achieving a healthy weight can help control cholesterol, blood pressure and blood sugar. It might also help prevent weight-related diseases, such as heart disease, diabetes, arthritis and some cancers.

Eating too much or not being physically active enough may make you overweight. To maintain your weight, the calories you eat must equal the energy you burn. To lose weight, you must use more calories than you eat. A weight-control strategy might include:

- Choosing low-fat, low-calorie foods;
- Eating smaller portions;
- Drinking water instead of sugary drinks; and
- Being physically active

Making the right choices about what to eat are as important as they are complicated. Fad diets come and go but the best way to maintain good health is to be smart about what you eat. Doing this means having a better understanding of the "what" and "why" of food but also in taking the time to read labels on everything you buy to ensure the foods you eat are what you want. The single best rule, with respect to diet, is that moderation is key. Too much or too little of anything is generally a bad thing. Please consult a physician before starting any kind of diet.

Physical Fitness Training Plan

FDLE Physical Fitness Assessment Test Process

Within the first 2 weeks of training and then continuing throughout the academy, recruits will participate in physical fitness training and tests. Recruits who have a solid foundation in physical fitness, or those who have been actively participating in a physical fitness program just prior to entering into basic training, generally score higher than recruits who have not been active.

Various job task analysis profiles and studies conducted by the Cooper Institute for Aerobics Research (CIAR) have determined the areas and levels of physical fitness which are necessary for performing the essential functions of a criminal justice officer's job. Data also supports that physical fitness components are the underlying and predictive factors for performing tasks such as:

- sustained pursuit/ aerobic power
- sprints/ anaerobic power
- ♦ dodging/ aerobic/anaerobic power and flexibility
- lifting and carrying/ muscular strength and endurance; anaerobic power
- dragging, pulling, and pushing/ muscular strength and endurance;
- anaerobic power
- jumping and vaulting/ anaerobic power, leg power and strength
- crawling/ muscular endurance, flexibility, body fat composition
- use of force/ muscular strength and endurance, anaerobic power
- use of force/ muscular strength and endurance, aerobic power

Florida Criminal Justice Standards and Training Commission (CJSTC) rules require 5 physical fitness components to be measured at the beginning and end of the Florida Basic Recruit Training Program.

- 1. **Vertical Jump.** This component measures leg power and consists of measuring how high a person can jump.
- 2. **One Minute Sit-Ups.** These exercises measure abdominal or trunk muscular endurance. While students lie on their backs, they will be given one minute to do as many bent leg situps as possible.
- 3. **300 Meter Run.** This exercise measures anaerobic power, or the ability to make an intense burst of effort for a short time period. This component requires students to sprint 300 meters.
- 4. **Maximum Push-Ups.** This component measures the muscular endurance of the upper body and consists of doing as many push-ups as possible until muscular fatigue develops.
- 5. **1.5 Mile Run.** This exercise measures aerobic power or cardiovascular endurance stamina over time. To complete this component, the student must run or jog, as fast as possible, for a distance of 1.5 miles.


Vertical Jump


Purpose


This exercise is a measure of jumping or explosive power.

Procedure

- 1. Stand with your feet together and one side toward the wall, and reach up as high as possible to mark your standard reach.
- 2. Jump as high as possible and mark the highest point of your jump. Jump from both feet in a stationary stance. You can pump and thrust your arms upward.
- 3. Your score is the total inches, to the nearest 1/2 inch, above the standard reach mark.
- 4. Record the best score after three trials.







How to Prepare for the Vertical Jump

A good way to prepare for this component is to do plyometric training. The basic plyometric exercise routine consists of three exercises: double leg vertical jump, single leg vertical jump, and the double leg hop. Perform each exercise with 1 set of 10 repetitions, 3 days a week. Do the repetitions without stopping, and rest three minutes between each set of an exercise.

Double Leg Vertical Jump

Intensity Level: High

Starting Position: Stand with your feet shoulder-width apart.

Direction of Jump: Vertical **Arm Action:** Double arm action

Starting Action: Perform a rapid counter movement and jump as high as possible.

Ascent: Thrust arms upward vigorously and reach as high as possible.

Descent: When your feet hit the ground, jump again immediately without a stutter step.

Double Leg Hop Intensity

Level: Medium

Starting Position: Stand with your feet shoulder-width apart. **Direction of Jump:** Horizontal, with a vertical component **Arm**

Action: Double arm action

Starting Action: Jump from both legs and strive for maximum distance.

Ascent: Think about "hanging" in the air.

Descent: Land in the starting position and immediately repeat the movement.

Single Leg Vertical Jump

Intensity Level: High

Starting Position: Stand with one foot on the ground.

Direction of Jump: Vertical **Arm Action:** Double arm action

Starting Action: Perform a rapid counter movement and jump as high as possible. **Ascent:** Thrust your arms upward vigorously, reaching as high as possible. **Descent:**

When your foot hits the ground, immediately jump without a stutter step.

(Place emphasis on maximum height and quick, explosive takeoffs. Repeat this exercise with the

opposite leg after a brief rest of 15–30 seconds.)

One Minute Sit-Ups

Purpose

This component of the assessment measures abdominal muscular endurance.

Procedure

- 1. Start by lying on your back, knees bent, heels flat on the floor, and arms across your chest, interlocking your thumbs into your shirt. Your buttocks must remain on the floor, and do not thrust your hips.
- 2. A partner holds your feet down firmly.
- 3. Then perform as many correct sit-ups as possible in one minute.
- 4. In the up position, you should touch your elbows to your knees and then descend until your shoulder blades touch the floor.

- 5. Your score equals the total number of correct sit-ups. Any resting must be done in the up position.
- 6. Breathing should be as normal as possible; make sure that you do not hold your breath.







How to Prepare for Sit-ups

- 1. Estimate the number of correct sit-ups that you can do in one minute. Multiply that number by .75 (75%). Round that result to the lowest number. This will be the number of repetitions (sit- ups) that you will do per set.
- 2. Warm up with some light activity of your choice, such as stationary biking, walking or jogging on the treadmill, light calisthenics, etc.
- 3. Perform the number of sit-ups (correct form) determined in the calculation done in #1, above.
- 4. Rest no longer than 60 seconds, and do another set of repetitions.
- 5. Repeat #3 and #4 until you have done three to five sets of repetitions. Even though the last sets may be difficult, maintain proper form. If you have to hesitate longer on the floor on the last sets to get in the full number, then do so, but rest no longer than what is necessary to recuperate for another repetition.
- 6. Do this routine every other day. Increase the number of reps per set by one or two each week.

Note: If you are unable to do at least 5 repetitions per set, you will need to modify your routines to perform sufficient repetitions to address muscular endurance. You should follow a crunch or curl routine for your abdominals, and also get assistance in designing leg exercises to address the hip flexors.

300 Meter Run

Purpose

This exercise measures anaerobic power.

Procedure

- 1. Warm up and stretch before testing.
- 2. Run 300 meters at your maximum level of effort. Record the amount of time it took to complete the required distance.
- 3. Walk for 3–5 minutes immediately following the test to cool down. This is an important safety practice.



How to Prepare for the 300 Meter Run

To prepare for this component, it is a good idea to do interval training. First, time yourself running 110 yards with all-out effort. This will be your initial time, or IT. Second, divide your IT by .80 to get your training time.

Maximum Standard Push-Ups

Purpose

This component measures the muscular endurance of the upper body (anterior deltoid, pectoralis major, and triceps).

Procedure

- 1. Place hands shoulder-width apart, with your fingers pointing forward. Some part of your hands must lie within a vertical line drawn from the outside edge of your shoulders to the floor.
- 2. Start from the up position. Arms should be fully extended, elbows locked, and hands and feet only touching the floor. Keep the back straight at all times and lower the chest to approximately three inches from the floor. A small rubber ball or sponge (three inches in dimension) can be placed below you on the floor to check for distance. Then, return to the up position with elbows fully locked. This counts for one repetition.
- 3. Resting is permitted only in the up position. Your back must remain straight while resting and is permitted only in the up position.

4. When you elect to stop or cannot continue, the instructor will record your total number of correct pushups as the score. There is no time limit for this exercise.







How to Prepare for Push-ups:

- 1. Estimate the maximum number of correct push-ups you can do in one minute.
- 2. Multiply that number by .75 (75%). Round the result to the lowest number. This will be the number of repetitions (push-ups) you will do per set.
- 3. Warm up with some light activity of your choice, such as riding a stationary bike, walking or jogging on the treadmill, light calisthenics, etc.
- 4. Perform the number of push-ups (correct form) determined in the calculation done in #2 above.
- 5. Rest no longer than 60 seconds, and then do another set of repetitions.
- 6. Repeat #4 and #5 until you have done three to five sets of repetitions. Even though the last sets may be difficult, maintain proper form. If you have to hesitate longer on the floors on the last sets to finish every repetition, then do so but rest no longer than what is necessary to recuperate.
- 7. Do this routine every other day. Increase the number of reps per set by one or two each week. If you are unable to do at least five (5) repetitions per set, then you may want to get assistance in designing a strength routine that focuses on both core strength and pressing movements.

1.5 Mile Run

Purpose

The 1.5 mile run is a measure of aerobic power (cardiovascular endurance). The objective in the 1.5 mile run is to cover the distance as fast as possible.

Procedure

- 1. Warm up and stretch thoroughly prior to running.
- 2. Run 1.5 miles as fast as possible.
- 3. Do not physically touch another participant during the run, unless rendering first aid.
- 4. Finish times should be recorded.
- 5. Upon completing the run, you should cool down by walking for about five minutes to prevent venous pooling (i.e., pooling of the blood in the lower extremities which reduces the return of blood to the heart and may cause cardiac arrhythmia).



How to Prepare for 1.5 Mile Run

To prepare for this test, you need to gradually increase your running endurance. Begin at the level you can accommodate, and use a workout format that involves walking and running. Run a short distance, walk for a while, and then run again. Begin slowly and then proceed to the next level by improving your overall running or walking time.

Criminal Justice Officer Physical Fitness Training (CJK 0096)

The Florida Basic Recruit Training Curriculum consists of 60 hours of physical fitness and wellness/nutrition education and will consist of the physical fitness components previously discussed and provided again below. These components will be accomplished through an array of planned activities and exercises that build strength and endurance expected by Florida law enforcement and correctional officers.

- sustained pursuit/ aerobic power
- ♦ sprints/ anaerobic power
- dodging/ aerobic/anaerobic power and flexibility
- lifting and carrying/ muscular strength and endurance; anaerobic power
- dragging, pulling, and pushing/ muscular strength and endurance;

- anaerobic power
- jumping and vaulting/ anaerobic power, leg power and strength
- crawling/ muscular endurance, flexibility, body fat composition
- use of force/ muscular strength and endurance, anaerobic power
- use of force/ muscular strength and endurance, aerobic power

References

- ♦ Florida basic recruit Training Program High Liability Vol 2 Version 2023.07
- ♦ Cooper Institute (2010) Principles of Health and Fitness for Fitness Professionals Manual.
- ♦ Broward College Institute of Public Safety Basic Motor skills testing
- Sharkey, Brian J. (1997) Fitness and Health, Fourth Edition. Human Kinetics

Editor's note: This document was originally created in 2015 by Tammy Spaulding, the lead physical fitness instructor at Broward College's Institute of Public Safety. It was intended for use by its law enforcement academy applicants and recruits. With permission from Linda Wood, the Dean of that same Institute, to reproduce this document, it has been mildly repurposed and edited for the use by the law enforcement and corrections academy recruit-students at the Criminal Justice Institute at Indian River State College. The editor and staff of the IRSC/CJI wish to acknowledge and express their sincere appreciation to both Tammy Spaulding and Linda Wood for allowing its use.



HIPAA Release Form

Please complete all sections of this HIPAA release form. If any sections are left blank, this form will be invalid and your enrollment application will be denied as it will not be possible for your health information to be shared as requested.

Section I	
for the Cri	, hereby knowingly and voluntarily give my permission minal Justice Institute of Indian River State College to share the information listed II of this document with the person(s) or organization(s) I have specified in Section document.
Section II	- Health Information
I hereby g	give the above healthcare organization permission to:
Check all	applicable boxes:
	Disclose my complete health record including, but not limited to, diagnoses, lab test results, treatment, and billing records for all conditions.
Or	
Dis	sclose my complete health record except for the following information
	Mental health record
	Communicable diseases, including, but not limited to, HIV and AIDS
	Alcohol/drug treatment records
	Genetic information
	Other (Specify)
Form of D	isclosure:
Ele	ectronic copy or access via a web-based portal
На	rd copy
Section III	- Reason for Disclosure
	tail the reasons why information is being shared. If you are initiating the request g information and do not wish to list the reasons for sharing, write "at my request".

Section IV	- Who Can Receive My Health Information						
I give authorization for the health information detailed in section II of this document to be shared with the following individual(s) or organization(s)							
Name:							
Organizat	ion:						
Address:							
and/oı							
	All Law Enforcement/Corrections Agency for Recruiting Purposes						
I understand that the person(s)/organization(s) listed above may not be covered by state/federal rules governing privacy and security of data and may be permitted to further share the information that is provided to them.							
Section V	Section V – Duration of Authorization						
This author	rization to share my health information is valid:						
Check all	applicable boxes:						
	Fromto						
	All past, present, and future periods						
	The date of the signature in Section VI until the following event:						
can do so	and that I may revoke this authorization to share my health data at any time and by submitting a request in writing to: TN: Selection Center Coordinator						
	ion: Selection Center, Criminal Justice Institute of Indian River State College						
Auuress:	3209 Virginia Avenue, Fort Pierce, FL 34981						

I understand that:

• In the event that my information has already been shared by the time my authorization is revoked, it may be too late to cancel permission to share my health data.

 I understand that I do not need to give any further permission for the information detailed in Section II to be shared with the person(s) or organization(s) listed in section IV.

I understand that the failure to sign/submit this authorization or the cancellation of this authorization will not prevent me from receiving any treatment or benefits I am entitled to receive, provided this information is not required to determine if I am eligible to receive those treatments or benefits or to pay for the services I receive.

Section VI - Signature							
Signature:	_Date						
Print Name:	-						
If this form is being completed by a person with legal authority to act an individual's behalf such as a parent or legal guardian of a minor or health care agent, please complete the following information:							
Name of person completing this form:							
Signature of person completing this form:							
Describe below how this person has legal authority to sign this	form:						